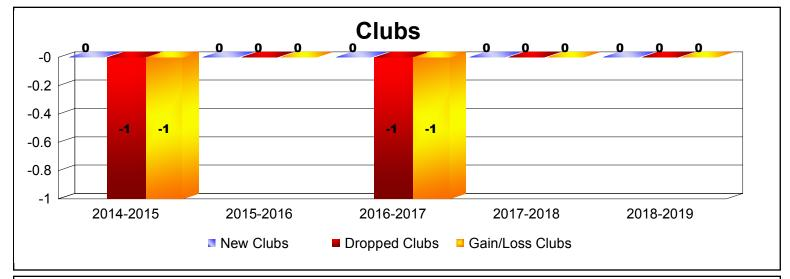
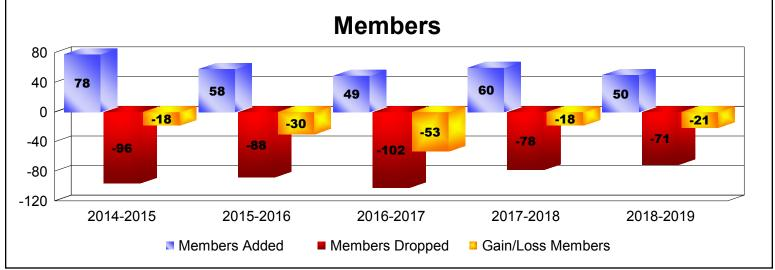
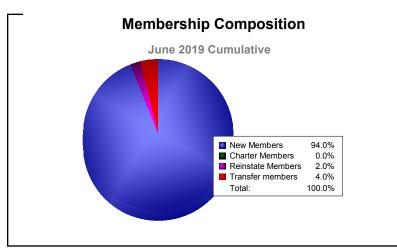
District 14 H

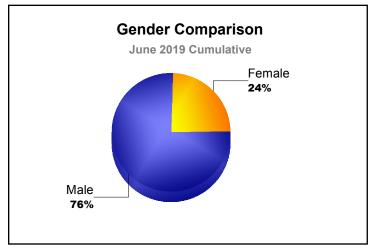
As of June 2019 Cumulative

Year	New Clubs	Dropped Clubs	Gain/ Loss Clubs	New Members	Charter Members	Reinstate Members	Transfer Members	Total Member Added	Total Members Dropped	Gain/ Loss Members
2014-2015	0	-1	-1	63	3	12	0	78	-96	-18
2015-2016	0	0	0	49	0	9	0	58	-88	-30
2016-2017	0	-1	-1	36	2	6	5	49	-102	-53
2017-2018	0	0	0	51	0	5	4	60	-78	-18
2018-2019	0	0	0	47	0	1	2	50	-71	-21
Average	0	0	0	49	1	7	2	59	-87	-28









MBR0065 Page 1 of 1 10/3/2019 3:11:16PM